2.50 mm. SINGLE ROW NANO POWER HOUS.



5730 SERIES. 2.50 x 2.50 mm. (0.098 x 0.098") pitch. Receptacle housing.

General Features

- Available in 4 through 16 circuits
- Mates with 2.50 mm. pin header 5731 and 5732 series
- Polarised with positive locking system and polarising key A or B. Allows wire to PCB connections
- Use crimp terminal 5724 and 5726 series
- Applicable panel thickness: 0.80 to 2.0 mm
- Accept terminal retainer P/N: 5720-0XXX

Materials

- Insulator: Nylon 6T UL 94 V-0
- Operating temperature: -40°C to +105°C
- RoHS compliant

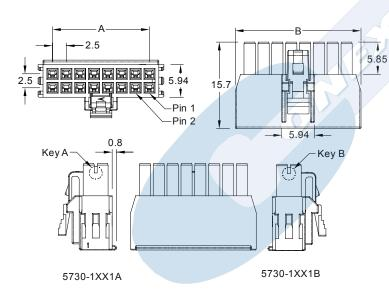
Electrical Features

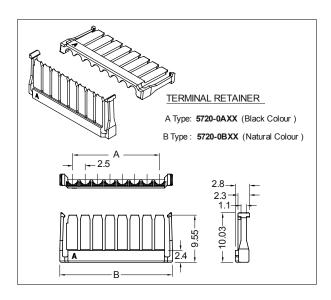
- Voltage rating: < 250V
- Current rating: < 4 A
- Contact resistance: < 10 mΩ
- Dielectric withstanding voltage: 500 V AC/minute
- Insulation resistance: >1000 MΩ

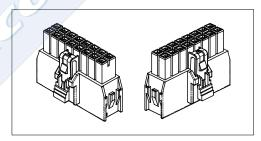
Mechanical Features

- Contact retention force to the housing: < 2.50 Kgf
- Insertion force to header: < 0.70 Kgf/pin
- Withdrawal force from header: < 0.15 Kgf/pin
- Durability: 25 cycles

Dimensional Information







Ordering Information:

- 1. Connector Series
- 2. (XX) Number of circuits
- Available in 4 through 16 circuits
- 3. (P) Polarising Options
- P = A. Polarising A Type (Black Colour)
- P = **B.** Polarising B Type (Natural Colour)

DIMENSIONS: (in mm.)

A = 2.50
$$\left(\frac{XX}{2} - 1\right)$$
 B = 2.50 $\left(\frac{XX}{2}\right) + 2.70$

(XX) = Number of circuits

