DUAL ROW SMT VERTICAL SOCKET

5408 SERIES. 2.54 mm (0.100") pitch. With Polarisation Bump

General Features

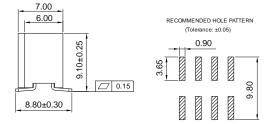
- Available in 6, 8, 10,14,16, 20, 24, 26, 30, 34, 40, 50, 60 and 64 circuits
- Mates with pin header 2.54 mm pitch 5446, 5447, 4455 and 5543, series
- Accept 0.64 square pin
- U contact with different plating.
- 9.10 mm. high

Materials

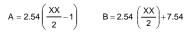
- Insulator: PBT UL 94 V-0
- Contact: Phosphor bronze
- Operating temperature: -40°C to +105°C
- RoHS compliant

Dimension Information

0.50 Ref. 2.54±0.15 Pin 0.60x0.40 A B



DIMENSIONS




(XX) = Number of circuits

Electrical Features

- Voltage rating: < 250V
- Current rating: < 3 A
- Contact resistance: < 20 mΩ
- Dielectric withstanding voltage: 600 V AC/minute
- Insulation resistance: >1000 MΩ
- Capacitance: < 2 pF at 1 KHz

Mechanical Features

- Insertion force receptacle/plug: < 0,40 Kgf/pin
- Unmating force receptacle/plug: > 0,03 Kgf/pin
- Contact retention force to housing: > 0,50 Kgf/pin
- Durability: 50 cycles



Ordering Information:				
<u>5408</u> -	<u>T</u> -	<u>XX</u> -	<u>1</u>	<u>E</u>
1	2	3	4	5
1. Connector Series				
2. (T) Contact Plating				
• T = 2 . Tin plated				
 T = 3. Gold flash over nickel Recommended Finish 				
• $T = 5.15\mu''$ gold over nickel				
• $T = 6.30\mu^{\prime\prime}$ gold over nickel				
T = 13. Sel. gold flash over nickel overall				
• $T = 15.15\mu$ " sel. gold over nickel overall				
• $T = 16.30\mu$ " sel. gold over nickel overall				
3. (XX) Number of circuits				
• Available in 6 through 64 circuits				
4. (E) Packing Options				
• E = 3 . Tube + Film				
• E = 4. Reel + Film				

