S/ROW VERT. PIN HEADER LOW PROFILE



2015 SERIES. 2.00 mm (0.079") pitch.

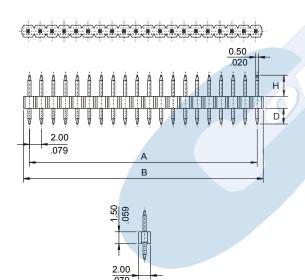
General Features

- Available in 2 through 40 circuits
- Mates with sockets 2.00 mm.pitch 2041, 2047, 2054, 2166
 2149 and 2018 series
- 0.50 mm. square pin with different plating
- Available with different pin length. Contact sales office

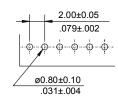
Materials

- Insulator: Polyester nylon 6T UL 94 V-0
- Contact: brass
- Operating temperature: -40°C to +105°C
- RoHS compliant

Dimension Information



RECOMMENDED HOLE PATTERN



Dimensions: (In mm.)

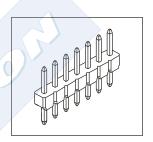
- $A = 2.00 \times (XX^*-1)$
- $B = 2.00 \times (XX^*)$
- * XX (Number of circuits)

Electrical Features

- Voltage rating: < 125V
- Current rating: < 2 A
- Contact resistance: < 20 mΩ
- Dielectric withstanding Voltage: 500 V AC/minute
- Insulation resistance: >1000 MΩ
- Capacitance: < 2pF at 1 KHz.

Mechanical Features

- Pin retention force to insulator: > 0.30 Kgf
- Durability: 50 cycles



Ordering Information:

<u> 2015</u> -	<u>T</u> -	<u>XX</u> -	<u>C</u>
1	2	3	4

1. Connector Series

2. (T) Contact Plating

- T = 2. Tin plated
- T = 3. Gold flash over nickel

Recommended Finish

- $T = 5.15\mu$ " gold over nickel
- $T = 6.30\mu$ " gold over nickel
- T = 13. Sel. gold flash over nickel overall
- T = 15. 15µ" sel. gold over nickel overall
- T = 16.30µ" sel. gold over nickel overall

3. (XX) Number of circuits

Available in 2 through 40 circuits

4. (C) Pin Dimensions

C = 1. H = 5.50 mm. D = 1.60 mm.
 C = 2. H = 4.00 mm. D = 2.80 mm.

A-XX FULL LINE CATALOGUE