SINGLE ROW TOP ENTRY HEADER



2011 SERIES. 2.00 mm. (0.079") pitch.

General Features

- Available in 2 through 16 circuits
- Mates with 2.00 mm crimp housing 2010 serie
- Tin plated 0.50 mm square pin
- Fully shrouded with polarized slot

Materials

- Insulator: Nylon 66 UL 94 V-0
- Contact: Tin plated brass
- Operating temperature: -25°C to +105°C
- RoHS Compliant

Dimension Information

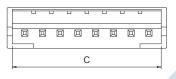
Electrical Features

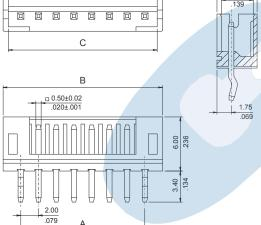
- Voltage rating: < 250 V
- Current rating: < 2 A
- Contact resistance: < 20 mΩ
- Dielectric Withstanding voltage: 800 V AC/minute
- Insulation Resistance: >100 MΩ

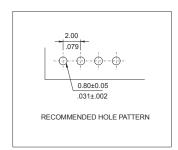
Mechanical Features

- Pin retention force to insulator: > 1.00 Kgf
- Durability: 25 cycles









Part Number:

2011 -

- 1. Connector Serie
- 2. (T) Contacts Plating
- T = 2. Tin-plated. RECOMMENDED FINISH
- 3. (XX) Number of circuits
- Available in 2 through 16 circuits

Dimensions: (In mm.)

 $A = 2.00 \times (XX^*-1)$ $\mathbf{B} = 2.00 \times (XX^*) + 2.00$ $C = 2.00 \times (XX^*) + 0.90$

* XX (Number of circuits per row)

A-XX **FULL LINE CATALOGUE**