DUAL ROW SMT PIN HEADER



0835 SERIES. 0.80 x 1.20 mm.(0.032 x 0.047") Pitch.

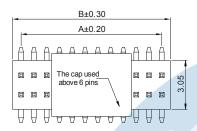
General Features

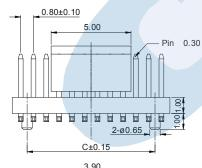
- Available in 6 through 100 circuits
- Mates with 0.80 x 1.20 mm pitch female connectors 0834 series
- 0.30 square pin with different plating
- Available in different pin length
- Available with or without fixing post

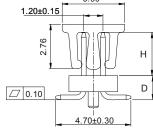
Materials

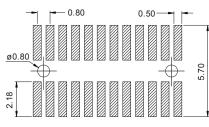
- Insulator: Polyester nylon 9T UL 94 V-0
- Contact: Phosphor bronze
- Operating temperature. -40°C to +105°C
- RoHS compliant

Dimensional Information









RECOMMENDED PCB LAYOUT (Tolerance: ±0.05)

Electrical Features

- Voltage rating: < 50 V
- Current rating: < 0,5 A
- Contact resistance: < 20 mΩ
- Dielectric withstanding voltage: 200 V AC/minute
- Insulation Resistance: >100 M Ω
- Capacitance: < 2pF at 1KHz

Mechanical Features

- Pin retention force to insulator: > 0.15 Kg f
- Durability: 50 cycles



Ordering Information:

<u>0835</u> - <u>T</u>- <u>XX</u>- <u>P</u>- <u>C</u>- <u>E</u>

- 1. Connector Series
- 2. (T) Contact Plating
- •
- T = $\mathbf{2}$. Tin plated

Recommended Finish

- 3. (XX) Number of circuits
- Available in 4 through 80 circuits
- 4. (P) Fixing Post
- P = 1. Without fixing post
- P = 2. With fixing post
- 5. (C) Pin Dimensions
- C = 1. D = 1.80 mm.; H = 4.40 mm.
- C = **2.** D = 1.50 mm.; H = 2.70 mm.
- 6. (E) Packing Options
- E = 1. Tube + Pad
- E = **2.** Reel + Pad

DIMENSIONS

A = 0.8
$$\left(\frac{XX}{2} - 1\right)$$
 B = 0.8 $\left(\frac{XX}{2}\right) + 0.26$ C = 0.8 $\left(\frac{XX}{2} - 2\right)$

(XX) = Number of circuits

A-XX FULL LINE CATALOGUE